Alibaba Cloud Academy Partner Enablement Portal

GUIDEBOOK

If you want to know the administrator related actions, please skip to page 8, thank you!



ba Cloud confidential

ACADEMY

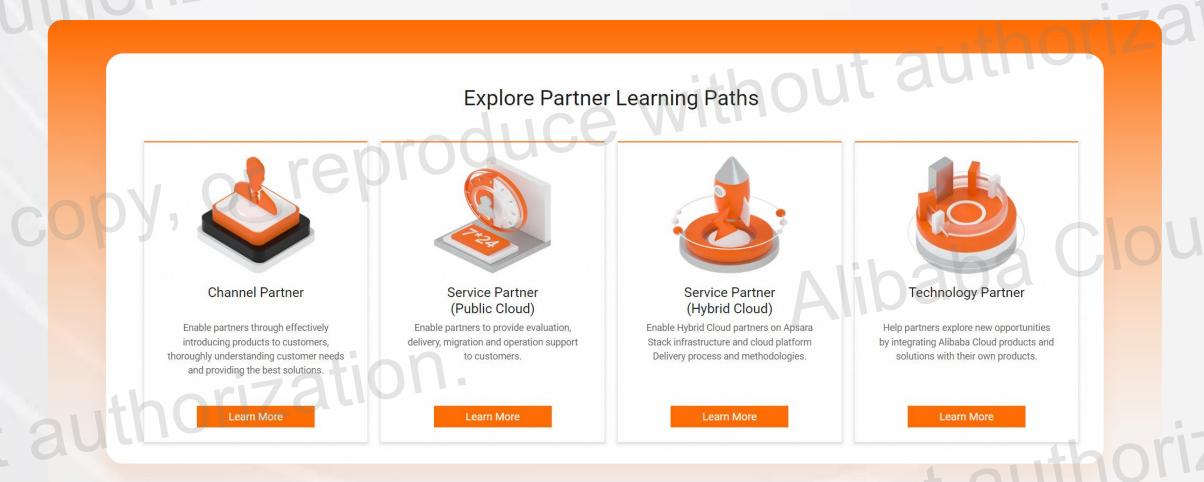
Alibaba Clo

Start Learning with Alibaba Cloud Academy

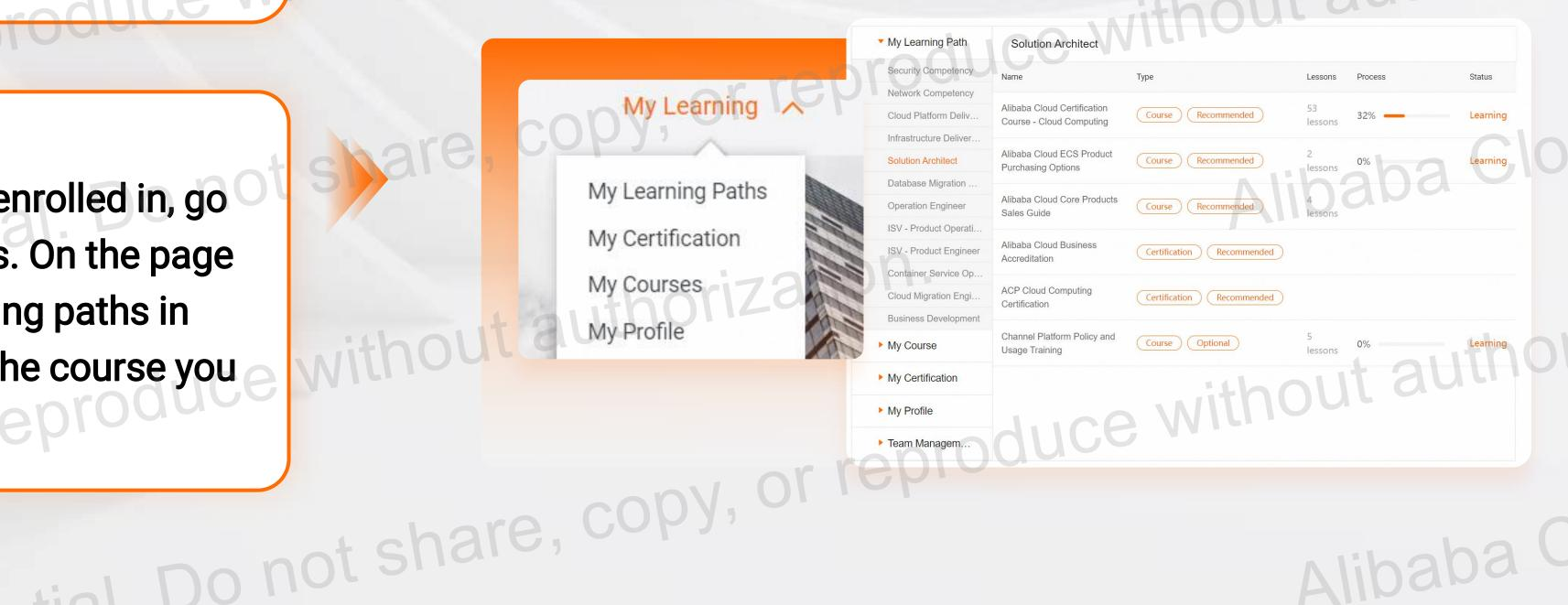
Enroll in a Learning Path

Step 1

Select a role from the **Partner Learning Path** page and click Learn More. In the page that appears, click Join to enroll in the learning path.



To view the learning paths you are enrolled in, go to My Learning > My Learning Paths. On the page that appears, you can see the learning paths in Do not share, copy, or reproduce







ba Cloud confidential



For The Professional Certification

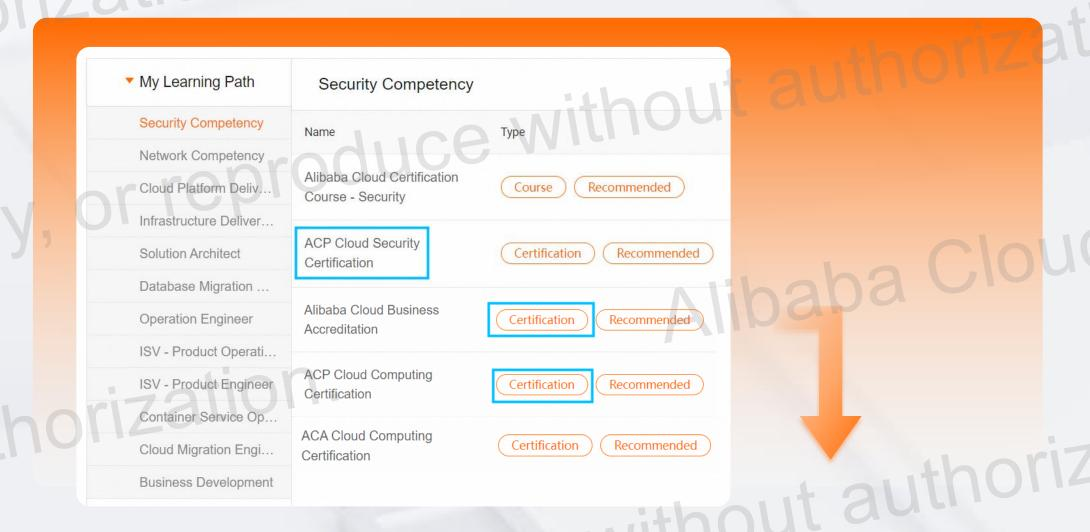
Prepare and Take Exam

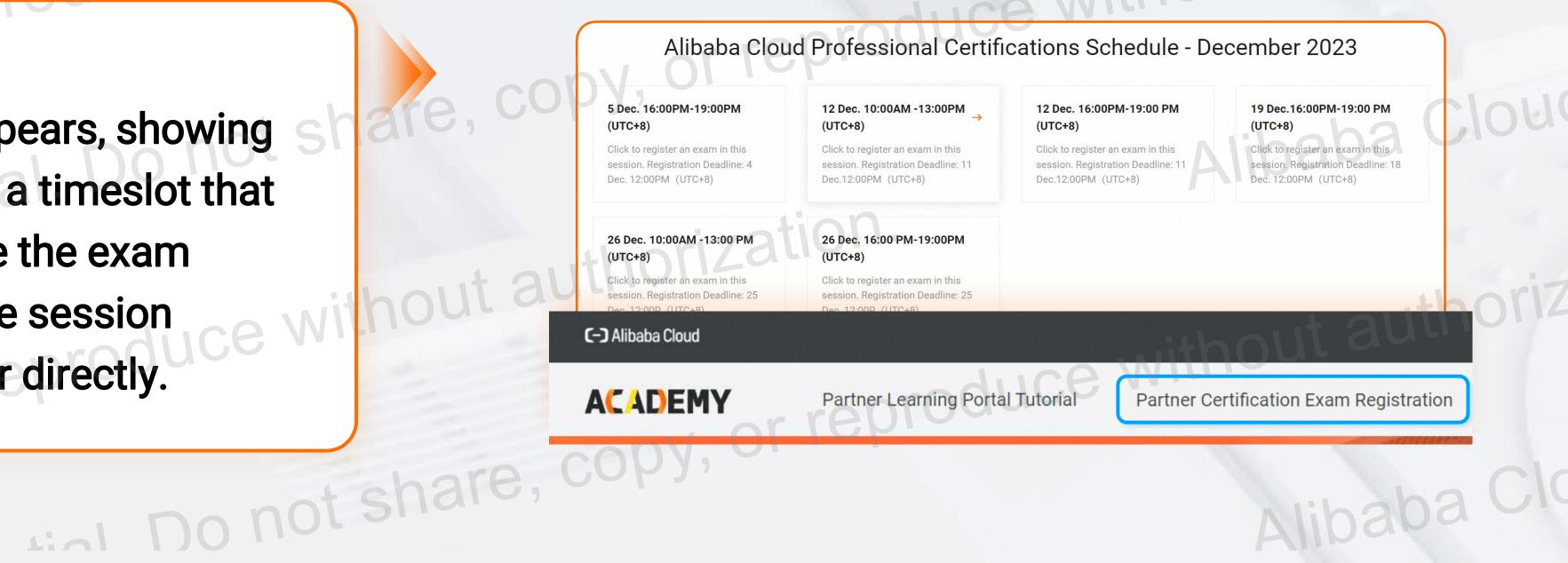
Step 1

When you are ready to take the professional certification exam, go to the Learning Path page in the console. Then, click the name of the exam that you want to take.

Step 2

The Exam Registration page appears, showing the available timeslots. Choose a timeslot that fits your schedule and complete the exam registration. OR, you can find the session schedule through navigation bar directly.











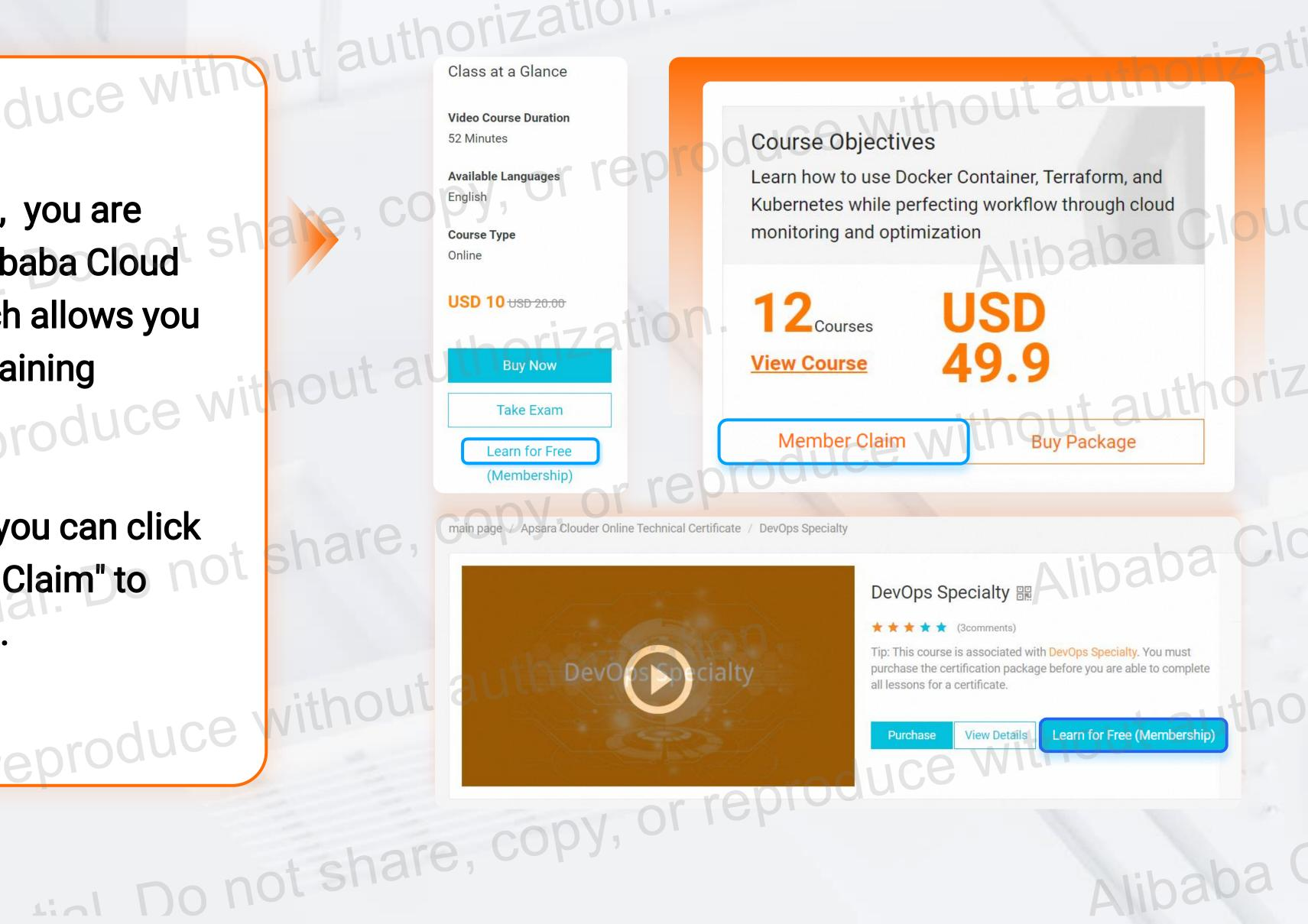
Membership Benefits

Free Resources

Free

- As an Alibaba Cloud Partner, you are automatically granted an Alibaba Cloud Academy Membership, which allows you to explore all of our online training resources for free.
- On the course details page, you can click "Learn for Free" or "Member Claim" to enroll in the courses for free.

Do not share, copy, or reproduce,









Alibaba Clo

As the Admin of Organization

Manage Your Organization

How to Invite Your Team and Review Their Application

1. Generate Learning Group Invitation Link

Cloud confidentia

Visit https://edu.alibabacloud.com/partner_portal/my/manage, click "Copy Invitation Link" to generate the learning group invitation link.

2. Send the invitation link to the members in your organization.

This link allows members in your organization to join your Learning Group. Do not share this link with members outside of your organization.

3. Manage your Learning Group

As the administrator of your Learning Group, you are responsible for managing the applications to join your Learning Group. If members leave your organization, you can remove them from your Learning Group. not share, col







Alibaba Clo

As the Admin of Organization

Manage Your Organization

Data Analysis

The admin can see the progress of all members in the Learning Group. To do this, expand the Team Management tab in the left-side navigation pane of the console. Then, click Data Statistics.

You can also export the data to analyze it locally.

duce Willie	▼ My Learning Path	Data Statistics	hout authoriz
of all To do no sha	Introduction to AIGC Alibaba Cloud Funda My Course My Certification	Member Pending Mem 921 0	
ent tab the cs. coduce with	► My Profile Team Managem User Management Data Statistics	Learning Path Dashboard Cloud Computing Learni Start Time End Time No Data	
nalyze al. Do not st	nare, cop	Name UID Select a learn path V Inp	
Input Role	Course 11 2 11	horization.	Search Export
	share, C	Input Title Input Role OPY, Or reproduction	

